# **PARTS MANUAL**



# MODEL QP4TH TRASH PUMP (HONDA GX340K1QA2/GX340U1QA2/GX340UT2QA2 GASOLINE ENGINE)

Revision #5 (05/29/20)

To find the latest revision of this publication or associated operation manual, visit our website at: www.multiquip.com



THIS MANUAL MUST ACCOMPANY THE EQUIPMENT AT ALL TIMES.

# **NOTES**

# **TABLE OF CONTENTS**

# **QP4TH Trash Pump**

Explanation Of Code In Remarks Column Suggested Spare Parts	
Component Drawings	
Pump Assembly	6-9
Engine Service Parts	

### **NOTICE**

Specifications and part numbers are subject to change without notice.

### **EXPLANATION OF CODE IN REMARKS COLUMN**

The following section explains the different symbols and remarks used in the Parts section of this manual. Use the help numbers found on the back page of the manual if there are any questions.

### **NOTICE**

The contents and part numbers listed in the parts section are subject to change **without notice**. Multiquip does not guarantee the availability of the parts listed.

### SAMPLE PARTS LIST

<u>NO.</u>	<u>PART NO.</u>	<u>PART NAME</u>	<u>QTY.</u>	<u>REMARKS</u>
1	12345	BOLT	1	INCLUDES ITEMS W/%
2%		WASHER, 1/4 IN	۱	NOT SOLD SEPARATELY
2%	12347	WASHER, 3/8 IN	N1	MQ-45T ONLY
3	12348	HOSE	A/R	MAKE LOCALLY
4	12349	BEARING	1	S/N 2345B AND ABOVE

### NO. Column

**Unique Symbols** — All items with same unique symbol (@, #, +, %, or >) in the number column belong to the same assembly or kit, which is indicated by a note in the "Remarks" column.

**Duplicate Item Numbers** — Duplicate numbers indicate multiple part numbers, which are in effect for the same general item, such as different size saw blade guards in use or a part that has been updated on newer versions of the same machine.

### **NOTICE**

When ordering a part that has more than one item number listed, check the remarks column for help in determining the proper part to order.

### PART NO. Column

**Numbers Used** — Part numbers can be indicated by a number, a blank entry, or TBD.

TBD (To Be Determined) is generally used to show a part that has not been assigned a formal part number at the time of publication.

A blank entry generally indicates that the item is not sold separately or is not sold by Multiquip. Other entries will be clarified in the "Remarks" Column.

### QTY. Column

**Numbers Used** — Item quantity can be indicated by a number, a blank entry, or A/R.

A/R (As Required) is generally used for hoses or other parts that are sold in bulk and cut to length.

A blank entry generally indicates that the item is not sold separately. Other entries will be clarified in the "Remarks" Column.

### **REMARKS Column**

Some of the most common notes found in the "Remarks" Column are listed below. Other additional notes needed to describe the item can also be shown.

**Assembly/Kit** — All items on the parts list with the same unique symbol will be included when this item is purchased.

Indicated by:

"INCLUDES ITEMS W/(unique symbol)"

**Serial Number Break** — Used to list an effective serial number range where a particular part is used.

Indicated by:

"S/N XXXXX AND BELOW"

"S/N XXXX AND ABOVE"

"S/N XXXX TO S/N XXX"

**Specific Model Number Use** — Indicates that the part is used only with the specific model number or model number variant listed. It can also be used to show a part is NOT used on a specific model or model number variant.

Indicated by:

"XXXXX ONLY"

"NOT USED ON XXXX"

"Make/Obtain Locally" — Indicates that the part can be purchased at any hardware shop or made out of available items. Examples include battery cables, shims, and certain washers and nuts.

"Not Sold Separately" — Indicates that an item cannot be purchased as a separate item and is either part of an assembly/kit that can be purchased, or is not available for sale through Multiquip.

### **SUGGESTED SPARE PARTS**

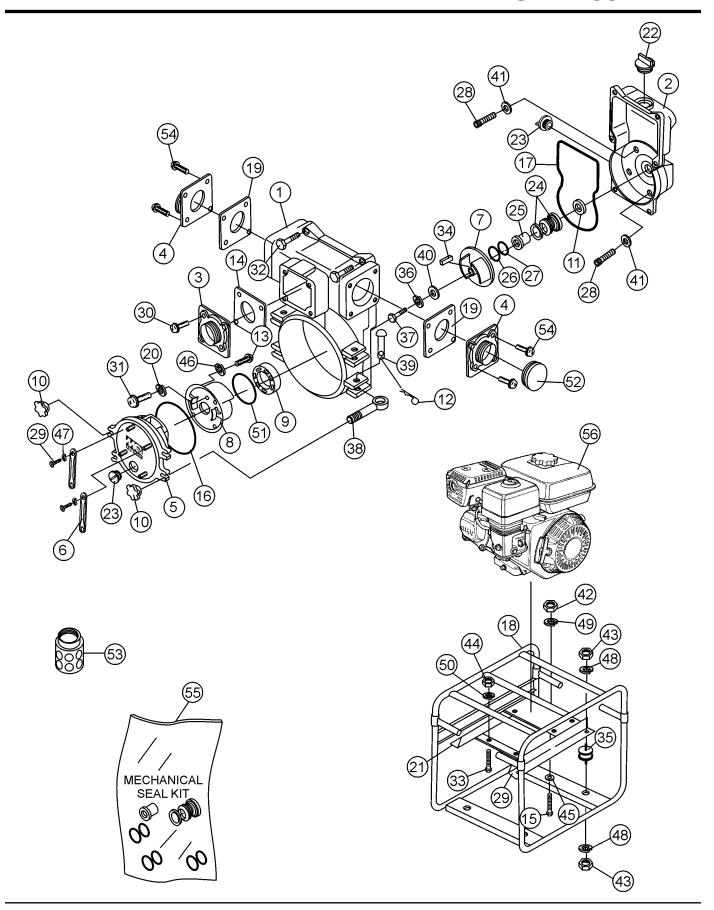
### QP4TH TRASH PUMP WITH HONDA GX340K1QA2/GX340U1QA2/GX240UT2QA2 ENGINES

### 1 to 3 units

Qty.	P/N	Description
1	.1466040030	IMPELLER
1	.0811885433	MECHANICAL SEAL SLEEVE
2	.0803442930	MECHANICAL SEAL
1	.1401350350	CHECK VALVE
4	.0631211159	DRAIN CAP
4	.4660002200002	DRAIN COVER KNOB
1	.0742214100	STEEL STRAINER
5	.17210ZE3505	ELEMENT, AIR CLEANER, GX340K1QA2
5	.17210ZE3010	ELEMENT, AIR CLEANER, GX340U1QA2/GX240UT2QA2
5	.9807956846	SPARK PLUG, GX340K1QA2
5	.9807955846	SPARK PLUG, GX340U1QA2/GX240UT2QA2
1	.17620ZH7023	.CAP, FUEL TANK, GX340K1QA2
1	.17620Z4H020	CAP, FUEL TANK, GX340U1QA2/GX240UT2QA2
2	.17672ZE2W01	FILTER, FUEL,GX340K1QA2
2	.17672Z4H020	FILTER, FUEL, GX340U1QA2/GX240UT2QA2
1	.28462ZE3W01	ROPE, RECOIL STARTER

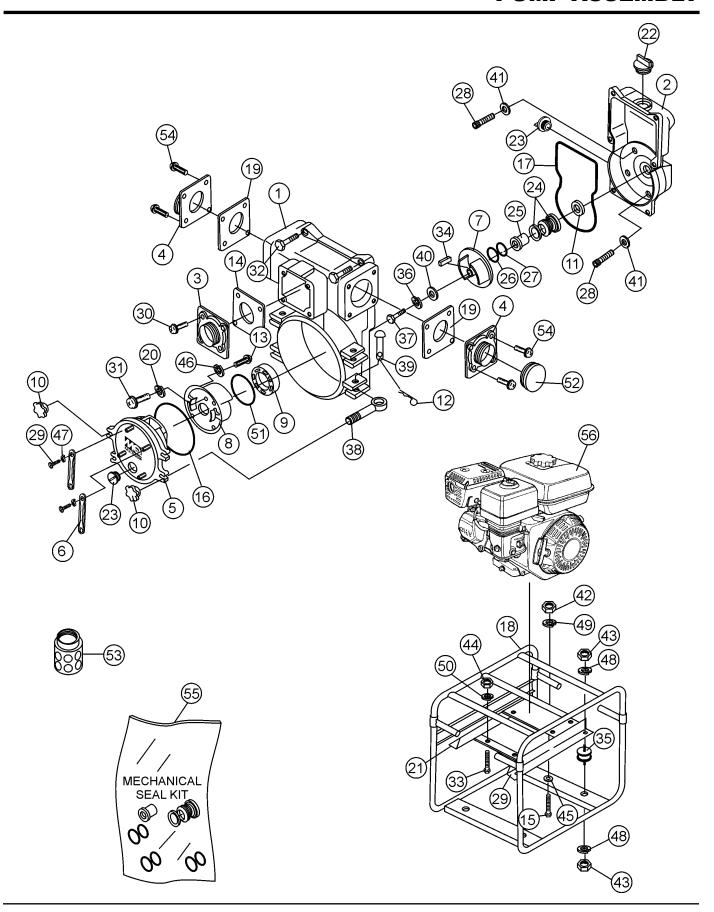
### **NOTICE**

Part numbers on this Suggested Spare Parts list may supersede/replace the part numbers shown in the following parts lists.



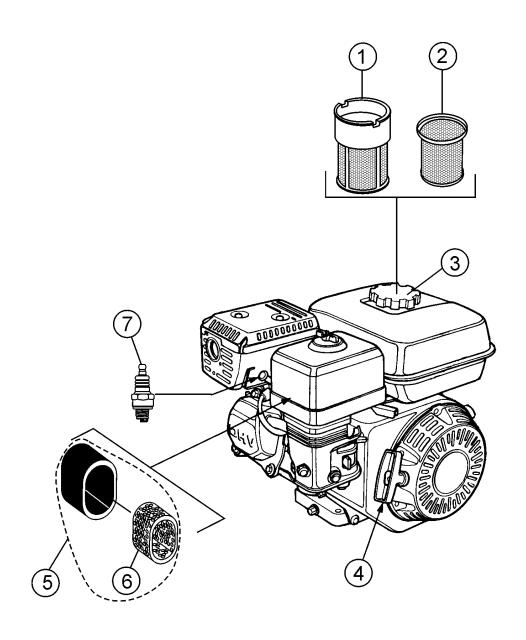
PAGE 6 — QP4TH TRASH PUMP • PARTS MANUAL — REV. #5 (05/29/20)

1       14660600100002       CASING COVER	NO.	PART NO.	PART NAME	QTY.	REMARKS
2       14660001001002       CASING COVER.       1.       NOVEMBER 2007 AND ABOVE         3       14660000900002       SUCTION COVER, NPT 4"       2         4       14660000900002       DRAIN COVER       1         5       1466040700002       DRAIN COVER SET HANDLE       2         6       12471002500002       DRAIN COVER SET HANDLE       2         7       1466040031ASSY       IMPELLER ASSEMBLY       1         8       1466040700       WEAR PLATE       1         9       1466040700       WEAR PLATE       1         10       1466000220002       DRAIN SET HANDLE       4         12       0641400430       SPLIT PIN       4         13       0131190820       CAP SCREW, MBX20 (VOLUTE CASING)       3         14       1401350350       CHECK VALVE       1         15       0105051045       BOLT, M10X45 (ENGINE)       4         16*       048302750       O-RING (CASING)       1         19       1401330360       O-RING (CASING)       1         20       0451290080       WASHER, LOCK M8 (WEAR PLATE)       3         21       14662140210014       ENGINE BASE       1         22       0631211159	1	14660600100002	CASING	1	
2       14660001001002       CASING COVER.       1.       NOVEMBER 2007 AND ABOVE         3       14660000900002       SUCTION COVER, NPT 4"       2         4       14660000900002       DRAIN COVER       1         5       1466040700002       DRAIN COVER SET HANDLE       2         6       12471002500002       DRAIN COVER SET HANDLE       2         7       1466040031ASSY       IMPELLER ASSEMBLY       1         8       1466040700       WEAR PLATE       1         9       1466040700       WEAR PLATE       1         10       1466000220002       DRAIN SET HANDLE       4         12       0641400430       SPLIT PIN       4         13       0131190820       CAP SCREW, MBX20 (VOLUTE CASING)       3         14       1401350350       CHECK VALVE       1         15       0105051045       BOLT, M10X45 (ENGINE)       4         16*       048302750       O-RING (CASING)       1         19       1401330360       O-RING (CASING)       1         20       0451290080       WASHER, LOCK M8 (WEAR PLATE)       3         21       14662140210014       ENGINE BASE       1         22       0631211159	2	14660600200002	CASING COVER	1	OCTOBER 2007 AND BELOW
4       14660009000020       DELIVERY COVER, NPT 4"       2         5       14660001700022       DRAIN COVER       1         6       12471002500002       DRAIN COVER SET HANDLE       2         7       1466040031ASSY       IMPELLER ASSEMBLY       1         8       1466000200002       WEAR PLATE       1         10       14660002200002       DRAIN SET HANDLE       4         11*       0482200240       O-RING (MECHANICAL SEAL SLEEVE)       2         12       0641400430       SPLIT PIN       4         13       0131190820       CAP SCREW, M8X20 (VOLUTE CASING)       3         14       1401350350       CHECK VALVE       1         15       0105051045       BOLT, M10X45 (ENGINE)       4         16*       0483602750       O-RING (CASING)       1         17       1466330460       O-RING (CASING)       1         18       1466214010P002       BASE       1         20       0451290080       WASHER, LOCK M8 (WEAR PLATE)       3         21       14662140120014       ENGINE BASE       1         22       WASHER, LOCK M8 (WEAR PLATE)       1         25*       0813824525       ADJUST LINER, F45XF25.4 TO.5 </td <td>2</td> <td>14660600210002</td> <td>CASING COVER</td> <td>1</td> <td>NOVEMBER 2007 AND ABOVE</td>	2	14660600210002	CASING COVER	1	NOVEMBER 2007 AND ABOVE
4       14660009000020       DELIVERY COVER, NPT 4*       2         5       14660001700022       DRAIN COVER       1         6       12471002500002       DRAIN COVER SET HANDLE       2         7       1466040031ASSY       IMPELLER ASSEMBLY       1         8       1466000200002       WEAR PLATE       1         10       14660002200002       DRAIN SET HANDLE       4         11*       0482200240       O-RING (MECHANICAL SEAL SLEEVE)       2         12       0641400430       SPLIT PIN       4         13       0131190820       CAP SCREW, M8X20 (VOLUTE CASING)       3         14       1401350350       CHECK VALVE       1         15       0105051045       BOLT, M10X45 (ENGINE)       4         16*       0483602750       O-RING (DRAIN COVER)       1         17       1466330460       O-RING (CASING)       1         18       14662140100002       BASE       1         20       0451290080       WASHER, LOCK M8 (WEAR PLATE)       3         21       14662140120014       ENGINE BASE       1       REPLACES 14662140200014         25*       0813211159       DRAIN CAP, PF1 1/2*       2         24*	3	14660000900002	SUCTION COVER, NPT 4"	1	
6         12471002500002         DRAIN COVER SET HANDLE         2           7         1466040031ASSY         IMPELLER ASSEMBLY         1           8         1466000130         VOLUTE CASING         1           9         1466000200002         DRAIN SET HANDLE         1           11*         0482200240         O-RING (MECHANICAL SEAL SLEEVE)         2           12         0641400430         SPLIT PIN         4           13         0131190820         CAP SCREW, M8X20 (VOLUTE CASING)         3           14         1401350350         CHECK VALVE         1           15         0105051045         BOLT, M10X45 (ENGINE)         4           16*         0483602750         O-RING (DRAIN COVER)         1           17         1466330460         O-RING (CASING)         1           18         1466214010P002         BASE         1           20         0451290080         WASHER, LOCK M8 (WEAR PLATE)         3           21         14662140210014         ENGINE BASE	4			2	
7       1466040031ASSY 8       I466000130       VOLUTE CASING       1         9       1466000130       VOLUTE CASING       1         10       14660002200002       WEAR PLATE       1         11*       0482200240       O-RING (MECHANICAL SEAL SLEEVE)       2         12       0641400430       SPLIT PIN       4         13       0131190820       CAP SCREW, M8X20 (VOLUTE CASING)       3         14       1401350350       CHECK VALVE       1         15       0105051045       BOLT, MIOX45 (ENGINE)       4         16*       0483602750       O-RING (DRAIN COVER)       1         17       1466330460       O-RING (CASING)       1         18       1466214010P002       BASE       1         19       1401330360       DELIVERY COVER PACKING       2         20       045129080       WASHER, LOCK M8 (WEAR PLATE)       3         21       14662140210014       ENGINE BASE       1         22       0631211159       FLOODING CAP, PF1 1/2**       1         23       0631211159       DRAIN CAP, PF1 1/2**       2         24*       0803442930       MECHANICAL SEAL SLEEVE       1         26*       0852834525	5	14660601700002	DRAIN COVER	1	
7       1466040031ASSY IMPELLER ASSEMBLY       1         8       1466040130 VOLUTE CASING       1         9       1466040700 WEAR PLATE       1         10       14660002200002 DRAIN SET HANDLE       4         11* 0482200240 O-RING (MECHANICAL SEAL SLEEVE)       2         12 0641400430 SPLIT PIN       4         13 0131190820 CAP SCREW, M8X20 (VOLUTE CASING)       3         14 1401350350 CHECK VALVE       1         15 0105051045 BOLT, MIDX45 (ENGINE)       4         16* 0483602750 O-RING (DRAIN COVER)       1         17 1466330460 O-RING (DRAIN COVER)       1         18 1466214010P002 BASE       1         19 1401330360 DELIVERY COVER PACKING       2         20 0451290080 WASHER, LOCK M8 (WEAR PLATE)       3         21 14662140210014 ENGINE BASE       1         22 0631211159 FLOODING CAP, PF1 1/2"       1         23 0631211159 DRAIN CAP, PF1 1/2"       2         24* 0803442930 MECHANICAL SEAL SLEEVE       1         25* 0811885433 MECHANICAL SEAL SLEEVE       1         26* 0852834525 ADJUST LINER, F45XF25.4 T0.5       1         27* 0852854525 ADJUST LINER, F45XF25.4 T0.5       1         29 0141050825 SCREW, M8x26 (WEAR PLATE)       3         30 0131151225 CAP SCREW, M12x36 (SUCTION COVER	6	12471002500002	DRAIN COVER SET HANDLE	2	
9       1466040700       WEAR PLATE       1         10       14660002200002       DRAIN SET HANDLE       4         11*       0482200240       O-RING (MECHANICAL SEAL SLEEVE)       2         12       0641400430       SPLIT PIN       4         13       0131190820       CAP SCREW, M8X20 (VOLUTE CASING)       3         14       1401350350       CHECK VALVE       1         15       0105051045       BOLT, M10X45 (ENGINE)       4         16*       0483602750       O-RING (DRAIN COVER)       1         17       1466330460       O-RING (CASING)       1         18       14662140100002       BASE       1         19       1401330360       DELIVERY COVER PACKING       2         20       0451290080       WASHER, LOCK M8 (WEAR PLATE)       3         21       14662140210014       ENGINE BASE.       1         22       0631211159       FLOODING CAP, PF1 1/2"       2         24*       0803442930       MECHANICAL SEAL       1         25*       0811885433       MECHANICAL SEAL       1         26*       0852834525       ADJUST LINER, F45XF25.4 T0.5       1         27*       0852854525       ADJUST LINE		1466040031ASSY	IMPELLER ASSEMBLY	1	
10         14660002200002         DRAIN SET HANDLE         4           11*         0482200240         O-RING (MECHANICAL SEAL SLEEVE)         2           12         0641400430         SPLIT PIN         4           13         0131190820         CAP SCREW, MBX20 (VOLUTE CASING)         3           14         1401350350         CHECK VALVE         1           15         0105051045         BOLT, M10X45 (ENGINE)         4           16*         0483602750         O-RING (DRAIN COVER)         1           17         1466330460         O-RING (CASING)         1           18         1466214010P002         BASE         1           19         1401330360         DELIVERY COVER PACKING         2           20         0451290080         WASHER, LOCK M8 (WEAR PLATE)         3           21         14662140210014         ENGINE BASE	8	1466000130	VOLUTE CASING	1	
11*         0482200240         O-RING (MECHANICAL SEAL SLEEVE)         2           12         0641400430         SPLIT PIN         4           13         0131190820         CAP SCREW, M8X20 (VOLUTE CASING)         3           14         1401350350         CHECK VALVE         1           15         0105051045         BOLT, M10X45 (ENGINE)         4           16*         0483602750         O-RING (DRAIN COVER)         1           17         1466330460         O-RING (CASING)         1           18         1466214010P002         BASE         1           19         1401330360         DELIVERY COVER PACKING         2           20         0451290080         WASHER, LOCK M8 (WEAR PLATE)         3           21         14662140210014         ENGINE BASE	9	1466040700	WEAR PLATE	1	
12         0641400430         SPLIT PIN         4           13         0131190820         CAP SCREW, M8X20 (VOLUTE CASING)         3           14         1401350350         CHECK VALVE         1           15         0105051045         BOLT, M10X45 (ENGINE)         4           16*         0483602750         O-RING (DRAIN COVER)         1           17         1466330460         O-RING (CASING)         1           18         1466214010P002         BASE         1           19         1401330360         DELIVERY COVER PACKING         2           20         0451290080         WASHER, LOCK M8 (WEAR PLATE)         3           21         14662140210014         ENGINE BASE	10	14660002200002	DRAIN SET HANDLE	4	
12         0641400430         SPLIT PIN         4           13         0131190820         CAP SCREW, M8X20 (VOLUTE CASING)         3           14         1401350350         CHECK VALVE         1           15         0105051045         BOLT, M10X45 (ENGINE)         4           16*         0483602750         O-RING (DRAIN COVER)         1           17         1466330460         O-RING (CASING)         1           18         1466214010P002         BASE         1           19         1401330360         DELIVERY COVER PACKING         2           20         0451290080         WASHER, LOCK M8 (WEAR PLATE)         3           21         14662140210014         ENGINE BASE	11*	0482200240	O-RING (MECHANICAL SEAL SLEEVE)	2	
14       1401350350       CHECK VALVE       1         15       0105051045       BOLT, M10X45 (ENGINE)       4         16*       0483602750       O-RING (DRAIN COVER)       1         17       1466330460       O-RING (CASING)       1         18       1466214010P002       BASE       1         19       1401330360       DELIVERY COVER PACKING       2         20       0451290080       WASHER, LOCK M8 (WEAR PLATE)       3         21       14662140210014       ENGINE BASE       1         23       0631211159       FLOODING CAP, PF1 1/2"       1         23       0631211159       PLOODING CAP, PF1 1/2"       2         24*       0803442930       MECHANICAL SEAL       1         25*       0811885433       MECHANICAL SEAL SLEEVE       1         26*       0852834525       ADJUST LINER, F45XF25.4 T0.3       1         27*       0852854525       ADJUST LINER, F45XF25.4 T0.5       1         28       0131290665       CAP SCREW, 3/8-16UNCx65       (CASING CYR SET BOLT)       4         29       0141050825       SCREW, M8x25 (DRAIN CUVER SET HANDLE)       4         30       0131151230       CAP SCREW, M12x25 (SUCTION COVER       4	12	0641400430	,	4	
15	13	0131190820	CAP SCREW, M8X20 (VOLUTE CASING)	3	
16*         0483602750         O-RING (DRAIN COVER)         1           17         1466330460         O-RING (CASING)         1           18         1466214010P002         BASE         1           19         1401330360         DELIVERY COVER PACKING         2           20         0451290080         WASHER, LOCK M8 (WEAR PLATE)         3           21         14662140210014         ENGINE BASE	14	1401350350	,	1	
16*         0483602750         O-RING (DRAIN COVER)         1           17         1466330460         O-RING (CASING)         1           18         1466214010P002         BASE         1           19         1401330360         DELIVERY COVER PACKING         2           20         0451290080         WASHER, LOCK M8 (WEAR PLATE)         3           21         14662140210014         ENGINE BASE	15	0105051045	BOLT, M10X45 (ENGINE)	4	
17       1466330460       O-RING (CASING)       1         18       1466214010P002       BASE       1         19       1401330360       DELIVERY COVER PACKING       2         20       0451290080       WASHER, LOCK M8 (WEAR PLATE)       3         21       14662140210014       ENGINE BASE	16*	0483602750	. ,	1	
18       1466214010P002       BASE       1         19       1401330360       DELIVERY COVER PACKING       2         20       0451290080       WASHER, LOCK M8 (WEAR PLATE)       3         21       14662140210014       ENGINE BASE	17	1466330460	,	1	
20       0451290080       WASHER, LOCK M8 (WEAR PLATE )       3         21       14662140210014       ENGINE BASE	18	1466214010P002		1	
21       14662140210014       ENGINE BASE	19	1401330360	DELIVERY COVER PACKING	2	
21       14662140210014       ENGINE BASE	20	0451290080	WASHER, LOCK M8 ( WEAR PLATE )	3	
23       0631211159       DRAIN CAP, PF1 1/2"       2         24*       0803442930       MECHANICAL SEAL       1         25*       0811885433       MECHANICAL SEAL SLEEVE       1         26*       0852834525       ADJUST LINER, F45XF25.4 T0.3       1         27*       0852854525       ADJUST LINER, F45XF25.4 T0.5       1         28       0131290665       CAP SCREW, 3/8-16UNC×65       1         29       0141050825       SCREW, M8×25 (DRAIN CUVER SET HANDLE)       4         30       0131151225       CAP SCREW, M12×25 (SUCTION COVER       4         31       0131190820       CAP SCREW, M8×20 (WEAR PLATE)       3         32       0131151230       CAP SCREW, M12×30 (CASING)       6         33       0105051040       BOLT, M10×40 (PUMP)       2         34       0520040440       KEY, 6.3×40       1         35       0723302546       CUSHION RUBBER       4         36       0458220071       WASHER, SEAL (IMPELLER)       1         37       0107090650       BOLT, 3/8-24UNFX50 (IMPELLER)       1         38       1466200270       HINGE BOLT, M10×65       4		14662140210014		1	REPLACES 14662140200014
23       0631211159       DRAIN CAP, PF1 1/2"       2         24*       0803442930       MECHANICAL SEAL       1         25*       0811885433       MECHANICAL SEAL SLEEVE       1         26*       0852834525       ADJUST LINER, F45XF25.4 T0.3       1         27*       0852854525       ADJUST LINER, F45XF25.4 T0.5       1         28       0131290665       CAP SCREW, 3/8-16UNC×65       1         29       0141050825       SCREW, M8×25 (DRAIN CUVER SET HANDLE)       4         30       0131151225       CAP SCREW, M12×25 (SUCTION COVER       4         31       0131190820       CAP SCREW, M8×20 (WEAR PLATE)       3         32       0131151230       CAP SCREW, M12×30 (CASING)       6         33       0105051040       BOLT, M10×40 (PUMP)       2         34       0520040440       KEY, 6.3×40       1         35       0723302546       CUSHION RUBBER       4         36       0458220071       WASHER, SEAL (IMPELLER)       1         37       0107090650       BOLT, 3/8-24UNFX50 (IMPELLER)       1         38       1466200270       HINGE BOLT, M10×65       4	22	0631211159	FLOODING CAP, PF1 1/2"	1	
24*       0803442930       MECHANICAL SEAL       1         25*       0811885433       MECHANICAL SEAL SLEEVE       1         26*       0852834525       ADJUST LINER, F45XF25.4 T0.3       1         27*       0852854525       ADJUST LINER, F45XF25.4 T0.5       1         28       0131290665       CAP SCREW, 3/8-16UNC×65       1         (CASING CVR SET BOLT)       4         29       0141050825       SCREW, M8×25 (DRAIN CUVER SET HANDLE)       4         30       0131151225       CAP SCREW, M12×25 (SUCTION COVER       4         31       0131190820       CAP SCREW, M8×20 (WEAR PLATE)       3         32       0131151230       CAP SCREW, M12×30 (CASING)       6         33       0105051040       BOLT, M10×40 (PUMP)       2         34       0520040440       KEY, 6.3×40       1         35       0723302546       CUSHION RUBBER       4         36       0458220071       WASHER, SEAL (IMPELLER)       1         37       0107090650       BOLT, 3/8-24UNFX50 (IMPELLER)       1         38       1466200270       HINGE BOLT, M10×65       4	23	0631211159		2	
26*       0852834525       ADJUST LINER, F45XF25.4 T0.3       1         27*       0852854525       ADJUST LINER, F45XF25.4 T0.5       1         28       0131290665       CAP SCREW, 3/8-16UNC×65       (CASING CVR SET BOLT)       4         29       0141050825       SCREW, M8×25 (DRAIN CUVER SET HANDLE)       4         30       0131151225       CAP SCREW, M12×25 (SUCTION COVER       4         31       0131190820       CAP SCREW, M8×20 (WEAR PLATE)       3         32       0131151230       CAP SCREW, M12×30 (CASING)       6         33       0105051040       BOLT, M10×40 (PUMP)       2         34       0520040440       KEY, 6.3×40       1         35       0723302546       CUSHION RUBBER       4         36       0458220071       WASHER, SEAL (IMPELLER)       1         37       0107090650       BOLT, 3/8-24UNFX50 (IMPELLER)       1         38       1466200270       HINGE BOLT, M10×65       4	24*	0803442930	MECHANICAL SEAL	1	
27*       0852854525       ADJUST LINER, F45XF25.4 T0.5       1         28       0131290665       CAP SCREW, 3/8-16UNC×65       4         29       0141050825       SCREW, M8×25 (DRAIN CUVER SET HANDLE)       4         30       0131151225       CAP SCREW, M12×25 (SUCTION COVER       4         31       0131190820       CAP SCREW, M8×20 (WEAR PLATE)       3         32       0131151230       CAP SCREW, M12×30 (CASING)       6         33       0105051040       BOLT, M10×40 (PUMP)       2         34       0520040440       KEY, 6.3×40       1         35       0723302546       CUSHION RUBBER       4         36       0458220071       WASHER, SEAL (IMPELLER)       1         37       0107090650       BOLT, 3/8-24UNFX50 (IMPELLER)       1         38       1466200270       HINGE BOLT, M10×65       4	25*	0811885433	MECHANICAL SEAL SLEEVE	1	
28       0131290665       CAP SCREW, 3/8-16UNC×65       (CASING CVR SET BOLT)       4         29       0141050825       SCREW, M8×25 (DRAIN CUVER SET HANDLE)       4         30       0131151225       CAP SCREW, M12×25 (SUCTION COVER       4         31       0131190820       CAP SCREW, M8×20 (WEAR PLATE)       3         32       0131151230       CAP SCREW, M12×30 (CASING)       6         33       0105051040       BOLT, M10×40 (PUMP)       2         34       0520040440       KEY, 6.3×40       1         35       0723302546       CUSHION RUBBER       4         36       0458220071       WASHER, SEAL (IMPELLER)       1         37       0107090650       BOLT, 3/8-24UNFX50 (IMPELLER)       1         38       1466200270       HINGE BOLT, M10×65       4	26*	0852834525	ADJUST LINER, F45XF25.4 T0.3	1	
(CASING CVR SET BOLT) 4 29 0141050825 SCREW, M8x25 (DRAIN CUVER SET HANDLE) 4 30 0131151225 CAP SCREW, M12x25 (SUCTION COVER 4 31 0131190820 CAP SCREW, M8x20 (WEAR PLATE) 3 32 0131151230 CAP SCREW, M12x30 (CASING) 6 33 0105051040 BOLT, M10x40 (PUMP) 2 34 0520040440 KEY, 6.3x40 1 35 0723302546 CUSHION RUBBER 4 36 0458220071 WASHER, SEAL (IMPELLER) 1 37 0107090650 BOLT, 3/8-24UNFX50 (IMPELLER) 1 38 1466200270 HINGE BOLT, M10x65 4	27*	0852854525	ADJUST LINER, F45XF25.4 T0.5	1	
29       0141050825       SCREW, M8×25 (DRAIN CÚVER SET HANDLE)       4         30       0131151225       CAP SCREW, M12×25 (SUCTION COVER       4         31       0131190820       CAP SCREW, M8×20 (WEAR PLATE)       3         32       0131151230       CAP SCREW, M12×30 (CASING)       6         33       0105051040       BOLT, M10×40 (PUMP)       2         34       0520040440       KEY, 6.3×40       1         35       0723302546       CUSHION RUBBER       4         36       0458220071       WASHER, SEAL (IMPELLER)       1         37       0107090650       BOLT, 3/8-24UNFX50 (IMPELLER)       1         38       1466200270       HINGE BOLT, M10×65       4	28	0131290665	CAP SCREW, 3/8-16UNC×65		
30       0131151225       CAP SCREW, M12×25 (SUCTION COVER       4         31       0131190820       CAP SCREW, M8×20 (WEAR PLATE)       3         32       0131151230       CAP SCREW, M12×30 (CASING)       6         33       0105051040       BOLT, M10×40 (PUMP)       2         34       0520040440       KEY, 6.3×40       1         35       0723302546       CUSHION RUBBER       4         36       0458220071       WASHER, SEAL (IMPELLER)       1         37       0107090650       BOLT, 3/8-24UNFX50 (IMPELLER)       1         38       1466200270       HINGE BOLT, M10×65       4			(CASING CVR SET BOLT)	4	
30       0131151225       CAP SCREW, M12×25 (SUCTION COVER       4         31       0131190820       CAP SCREW, M8×20 (WEAR PLATE)       3         32       0131151230       CAP SCREW, M12×30 (CASING)       6         33       0105051040       BOLT, M10×40 (PUMP)       2         34       0520040440       KEY, 6.3×40       1         35       0723302546       CUSHION RUBBER       4         36       0458220071       WASHER, SEAL (IMPELLER)       1         37       0107090650       BOLT, 3/8-24UNFX50 (IMPELLER)       1         38       1466200270       HINGE BOLT, M10×65       4	29	0141050825	SCREW, M8×25 (DRAIN CUVER SET HANDLE)	4	
31       0131190820       CAP SCREW, M8×20 (WEAR PLATE)       3         32       0131151230       CAP SCREW, M12×30 (CASING)       6         33       0105051040       BOLT, M10×40 (PUMP)       2         34       0520040440       KEY, 6.3×40       1         35       0723302546       CUSHION RUBBER       4         36       0458220071       WASHER, SEAL (IMPELLER)       1         37       0107090650       BOLT, 3/8-24UNFX50 (IMPELLER)       1         38       1466200270       HINGE BOLT, M10×65       4	30	0131151225		4	
32       0131151230       CAP SCREW, M12×30 (CASING)       6         33       0105051040       BOLT, M10×40 (PUMP)       2         34       0520040440       KEY, 6.3×40       1         35       0723302546       CUSHION RUBBER       4         36       0458220071       WASHER, SEAL (IMPELLER)       1         37       0107090650       BOLT, 3/8-24UNFX50 (IMPELLER)       1         38       1466200270       HINGE BOLT, M10×65       4		0131190820			
33       0105051040       BOLT, M10×40 (PUMP)       2         34       0520040440       KEY, 6.3×40       1         35       0723302546       CUSHION RUBBER       4         36       0458220071       WASHER, SEAL (IMPELLER)       1         37       0107090650       BOLT, 3/8-24UNFX50 (IMPELLER)       1         38       1466200270       HINGE BOLT, M10×65       4	32		,	6	
34       0520040440       KEY, 6.3×40       1         35       0723302546       CUSHION RUBBER       4         36       0458220071       WASHER, SEAL (IMPELLER)       1         37       0107090650       BOLT, 3/8-24UNFX50 (IMPELLER)       1         38       1466200270       HINGE BOLT, M10×65       4	33		,	2	
35       0723302546       CUSHION RUBBER       4         36       0458220071       WASHER, SEAL (IMPELLER)       1         37       0107090650       BOLT, 3/8-24UNFX50 (IMPELLER)       1         38       1466200270       HINGE BOLT, M10×65       4			,	1	
36 0458220071 WASHER, SEAL (IMPELLER) 1 37 0107090650 BOLT, 3/8-24UNFX50 (IMPELLER) 1 38 1466200270 HINGE BOLT, M10×65 4			· · · · · · · · · · · · · · · · · · ·	4	
37 0107090650 BOLT, 3/8-24UNFX50 (IMPELLER) 1 38 1466200270 HINGE BOLT, M10×65 4				1	
38 1466200270 HINGE BOLT, M10×65 4			, ,	1	
,			,	4	
			· · · · · · · · · · · · · · · · · · ·		



PAGE 8 — QP4TH TRASH PUMP • PARTS MANUAL — REV. #5 (05/29/20)

NO.	PART NO.	PART NAME	QTY.	REMARKS
40	1466251241	IMPELLER WASHER, 42 X 9.8 X T6.0	1	REPLACES 43342012400011
41	0458220071	SEAL WASHER, 3/8" (CASING COVER )	4	
42	0205450100	NUT, M10 (ENGINE)	4	
43	0205450100	NUT, M10 (CUSHION RUBBER)	8	
44	0205450100	NUT, M10 (PUMP)	4	
45	0401450100	WASHER, M10 (ENGINE)	4	
46	0451290080	WASHER, SPRING M8 (VOLUTE CASING)	3	
47	0451250080	WASHER, SPRING M8		
		(DRAIN COVER SET HANDLE)	4	
48	0451250100	WASHER, SPRING M10 (CUSHION RUBBER)	8	
49	0451250100	WASHER, SPRING M10 (ENGINE)	4	
50	0451250100	WASHER, SPRING M10 (PUMP)	2	
51*	0481572500	O-RING (VOLUTE CASING)	1	
52	1466108050	CAP	1	
53	0742214100	STRAINER	1	
54	0131151220	CAP SCREW, M12×20 (DELIVERY COVER)	8	
55	KIT4TH	KIT, MECHANICAL SEAL, SLEEVE, O-RINGS	1	INCLUDES ITEMS W/ *
56	GX340K1QA2	ENGINE, HONDA 10.7 HP		
56	GX340U1QA2	ENGINE, HONDA 10.7 HP	1	S/N 4TH-0250 TO 4TH-3304
56	GX340UT2QA2	ENGINE, HONDA 10.7 HP	1	S/N 4TH-3305 AND ABOVE



# **ENGINE SERVICE PARTS**

NO.	PART NO.	PART NAME	QTY.	<u>REMARKS</u>
1	17672ZE2W01	FILTER, FUEL	1	GX340K1QA2
2	17672Z4H020	FILTER, FUEL	1	GX340U1QA2/GX240UT2QA2
3	17620ZH7023	CAP, FUEL TANK	1	GX340K1QA2
3	17620Z4H020	CAP, FUEL TANK		
4	28462ZE3W01	ROPE, RECOIL STARTER	1	
5	17210ZE3505	ELEMENT, AIR CLEANER	1	GX340K1QA2
		,		INCLUDES ITEM W/#
5	17210ZE3010	ELEMENT, AIR CLEANER	1	GX340U1QA2/GX240UT2QA2
		,		INCLUDES ITEM W/#
6#	17218ZE1507	FILTER, OUTER	1	
7	9807956846	SPARK PLUG	1	GX340K1QA2
7	9807955846	SPARK PLUG		

# **PARTS MANUAL**

# **HERE'S HOW TO GET HELP**

# PLEASE HAVE THE MODEL AND SERIAL NUMBER ON-HAND WHEN CALLING

### **UNITED STATES**

Multiquip Inc.

(310) 537- 3700 6141 Katella Avenue Suite 200 Cypress, CA 90630 E-MAIL: mq@multiquip.com

WEBSITE: www.multiquip.com

### **CANADA**

Multiquip

(450) 625-2244 4110 Industriel Boul. Laval, Quebec, Canada H7L 6V3 E-MAIL: infocanada@multiquip.com

### **UNITED KINGDOM**

Multiquip (UK) Limited Head Office

0161 339 2223 Unit 2, Northpoint Industrial Estate, Globe Lane, Dukinfield, Cheshire SK16 4UJ E-MAIL: sales@multiquip.co.uk

### © COPYRIGHT 2020, MULTIQUIP INC.

Multiquip Inc, the MQ logo are registered trademarks of Multiquip Inc. and may not be used, reproduced, or altered without written permission. All other trademarks are the property of their respective owners and used with permission.

This manual MUST accompany the equipment at all times. This manual is considered a permanent part of the equipment and should remain with the unit if resold.

The information and specifications included in this publication were in effect at the time of approval for printing. Illustrations, descriptions, references and technical data contained in this manual are for guidance only and may not be considered as binding. Multiquip Inc. reserves the right to discontinue or change specifications, design or the information published in this publication at any time without notice and without incurring any obligations.

Your Local Dealer is:

